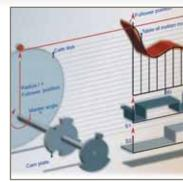


Compax3 Series

Compact, Intelligent, Powerful Industrial Servo Drives & Drive/Controllers





ENGINEERING YOUR SUCCESS.

Compax3 Series Servo Drives & Drive/Controllers





With its high performance and modular design, the Compax3 family of industrial servo drives and drive/controllers offers a new level of servo performance and flexibility. The modular structure of the Compax3 family allows options such as intelligent motion controllers, communication interfaces and industry standard motor feedback. In addition, numerous expansion options can be added to the standard product in order to optimize the capabilities required for today's demanding servo applications. The family is offered in two variations: standalone (C3S and C3H) and a DC bussed multi-axis version (C3M).

Compax3 Common Features:

- Available in both 120/240 VAC and 480 VAC input versions
- Integrated safety: Compliant to EN954-1 Category 3 safety
- Current output from 2.5 A (rms) continuous to 155 A (rms) continuous
- Flexible communication options including: ETHERNET Powerlink, EtherCAT, DeviceNet, CANopen, Profibus, TCP/IP, RS-232 (3-wire), or RS-485 (2- or 4-wire)
- Easy-to-use wizardsbased configuration and programming via C3 ServoManager[™] software package

- Flexible feedback options including: resolver, incremental encoder, Heidenhain Endat 2.1 (single/multi-turn), Stegmann Hiperface[™] (single/multi-turn), SinCos[®] high-resolution, hall-only
- Internal regeneration circuitry; external resistor connections for additional power dissipation
- Full diagnostic, tuning and 4-channel oscilloscope tools provided in the standard C3 ServoManager[™] software
- Software input simulation
- Auto-load identification (auto-tuning)
- CE (EMC & LVD), UL and cUL recognized

SinCos® and Hiperface™ are trademarks of Sick-Stegmann, Inc.

Single-axis Compax3 S and Compax3 H

For maximum application solving capability, the Compax3 is offered in two single-axis families, low power and high power. Low power applications include semiconductor, solar, packaging, printing, welding, test and measurement, and medical. High power applications include hydraulic application replacement, injection molding, and printing and converting. Each family shares a common control interface so virtually every feature is familiar between the two families.

C3S Low-Medium Power

- Direct mains operation
- Integrated mains filtering
- STO (Safe Torque Off)
- SS1 (Safe Stop 1)
- 1Ø 230/240 VAC (1.0 kVA to 2.5 kVA)
- 3Ø 230/240 VAC (4.0 kVA to 6.0 kVA)
- 3Ø 400/480 VAC (1.25 kVA to 25.0 kVA)

C3H High Power

- Direct mains operation
- Integrated mains filtering
- 3Ø 400/480 VAC (35 kVA to 109 kVA)





Multi-axis Compax3 M

To maximize cost savings, the Compax3 is offered in a multi-axis variant, the C3M. The C3M drives take advantage of a common power supply and share a braking resistor, capacitance and a mains filter. In addition to the benefits of the overall Compax3 family, the multi-axis C3M offers the smallest footprint for multi-axis installations. All the drives are programmable and configurable via a common programming interface over USB.

C3M Multi-axis Features

- Commons mains module
- Common mains filtering
- · Common braking resistor
- Common capacitor bank
- Centralized programming interface (USB)
- Compliant to EN954-1 Category 3 safety
 - STO (Safe Torque Off)
 - SS1 (Safe Stop 1)

88888



Compax3 Family Control Overview

Four levels of control to meet your drive requirements:

T10: Step/Direction and Analog Command Input

- Base servo drive
- ±10 V analog
- Step and direction
- Torque/velocity control
- Position control
- Encoder tracking

T11: Servo Positioning Drive/Controller

- Servo positioning drive
- Fast, easy setup No code to learn
- Up to 31 stored profiles
- Profile select via digital inputs
- Multi-profile sequences
- Multiple homing routines
- PLC maintains all motion control execution, conditional, and math tasks
- Requires external logic to
- make all control decisions

T30: Programmable Drive/Controller


- Positioning with function modules according to PLCopen
- Fully programmable, IEC61131-3 controller
- Parker motion function blocks
- Simple to complex motion
- Access to all internal data/status registers (i.e., current, velocity)
- Make motion-related decisions based on values and conditions
- Stand-alone or PLC controlled
- Fully programmable and expandable I/O
- IEC61131-3 programming flexibility
- Complex motion

T40: Advanced Programmable Drive/Controller

 All T30 programming capabilities

PLUS:

- Electronic cam control
- Superimpose motion
- Electronic gearing
- Position capture



Electronic cam control, available on the T40, is ideal for printing and packaging applications.

Industry Standard Communications (T11, T30, T40)

DeviceNet²

ETHERNET

RS232/RS485

CANopen

The support of all common communication interfaces is an essential feature of open systems. Among these are Profibus, CANopen, DeviceNet as well as the modern Ethernet based EtherCAT and Powerlink interfaces. The open OPC communication standard simplifies system integration considerably. For dynamic, multiaxis synchronized applications, a real-time drive bus is available for all Compax3 family drives.

Digital I/O	The digital I/Os can be opt using the M12 option	tionally extended by 12 I/Os
	DP Versions:	DPV0 / DPV1
Profibus	Baud rate:	Up to 12 MHz
	Profibus ID:	C320
	Baud rate [kBit/s]:	20 – 1000
CANopen	Service data object:	SDO1
	Process data object:	PDO1 – PDO4
	I/O Data:	Up to 32 bytes
DeviceNet	Baud rate [kBit/s]:	125 to 500
	Participants:	up to 63 slaves
	Baud rate:	100 Mbits
TCP/IP	Port:	44822
	IP Address:	192.168.100.1
Powerlink	Baud rate:	100 Mbits (Fast Ethernet)
Powerlink	Cycle time:	1 ms
EtherCAT	Baud rate:	100 Mbits (Fast Ethernet)
EulerCAI	Cycle time:	1 ms

TCP/IP

IEC61131-3 Programming Environment (T30, T40)

IEC61131-3 is a manufacturerindependent programming environment for industrial automation devices. This programming interface brings tremendous flexibility to the user as well as worldwide recognition and support. The IEC61131-3 programmer may choose from five standard languages, both graphical and text-based, in order to develop the code for their application. Thus, users can program their device in the language or languages they are most comfortable with.

The graphical languages include:

- Ladder diagram (LD)
- Function block diagram (FBD)
- Continuous function chart (CFC)

The text-based languages include:

- Structured text (ST)
- Instruction list (IL)

An environment is also available for structuring program flow:

 Sequential function chart (SFC)

The standard IEC61131-3 programming language has gone beyond establishing itself in PLC systems in the last few years. Today it is also frequently used for PCs, SCADA systems and also motion control systems. The intelligent drive/controller versions of the Compax3 family use the IEC61131-3 interface to give users new levels of flexibility and power when developing their application.

IEC61131-3 Features

- Five programming languages to choose from for ease of use
- Worldwide support for programming languages
- Program portability
- Multiple languages may be combined within a single project
- Minimal training and support effort
- Portability from one application project to another project
- IEC programming editor built into the standard C3 Servo-Manager[™] software

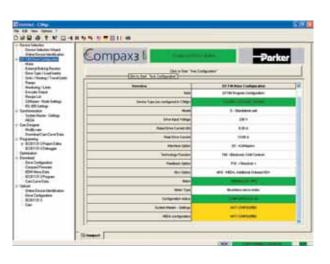
Compax3 Software

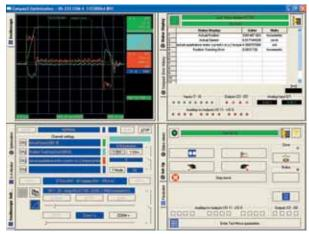
C3 ServoManager[™] Development Software

- User-friendly, wizard-based drive configuration tool with navigation tree
- Powerful online help system accessible in any screen
- MotorManager allows quick configuration of motors – automatically configures commutation settings
- Multilingual support: English, German or French at the click of a button
- C3 Profile Viewer helps quantify S-curve acceleration

C3 Optimization Tool

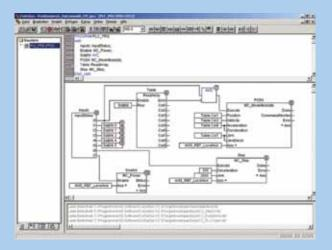
- Powerful system diagnostic and troubleshooting tool
- Numerical and graphical status displays
- Error display with fault history
- Four-channel oscilloscope with ASCII and CSV export capability
- Commissioning feature allows motor jogging, preset moves, homing, drive enable and more
- Launched directly from within the C3 ServoManager[™] development software
- Auto-tuning
- Input simulation





IEC61131-3 Project Development Editor

(IEC61131-3 programming environment for Compax3 T30 and T40)



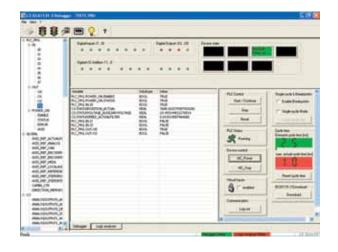
- Graphics editor for LD, CFC, SFC and FBD; text editor for IL and ST
- Syntax coloring, multi-level undo/redo and context sensitive help
- Library management for creating, accessing and selecting IEC function libraries
- Launched directly from within the C3 ServoManager[™] development software

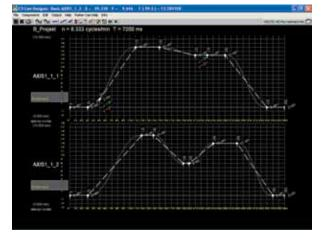
IEC Debugger

- Diagnostic tool specifically tailored for monitoring IEC program execution
- All object variables within the IEC program can be viewed and modified online
- Debugger and Logic analyzer screens
- Input-forcing within the IEC program
- Launched directly from within the C3 ServoManager[™] development software

C3 Cam Designer

- Graphical electronic cam creation tool for Compax3 T40 applications
- · Wide selection of curve interpolation types
- Real-time generation of displacement diagrams
- Launched directly from within the C3 ServoManager[™] development software





Motion Block Libraries

(for Compax3 T30 and T40)

Parker makes IEC61131-3 programming for the Compax3 even easier by providing motionspecific function block libraries, which are included with every Compax3 T30 and T40 product. These function block libraries allow users to insert pre-defined motion functions into their IEC project by selecting the desired function from a pull-down table, thus eliminating the need to program these functions manually. These libraries consist of function blocks created by both Parker and PLCopen[™], a productand company-independent organization that plays a significant role in supporting the IEC61131-3 programming language, (see pages 5-6 for more on IEC61131-3 programming). Some examples of the available Compax3 function modules include:

- Absolute motion
- Incremental (relative) motion
- Continuous motion
- Superimposed motion
- Homing
- Drive enable
- Stop motion
- Drive status / error clearing
- Ratio following
- Electronic cam selection
- Interchangeable forceposition control block
- P.I.D. block (i.e., temp control)
- And dozens more!

Compax3 T10 Basic Drive

The Compax3 T10 technology level is a compact industrial digital servo drive available in 16 power levels producing up to 155 A (rms) continuous current and covering a broad range of input voltages. The T10 is the base Compax3 drive model and is designed for use with an external motion controller in centralized motion control systems.

Compax3 T10 drives are wellsuited for combining with Parker's ACR motion controller products and together create a formidable multi-axis servo system. Parker also offers premade analog command cables for quick and efficient connectivity between any T10 drive and ACR or 6K controller. The Compax3 T10 accepts both ±10 V analog command signals and step-and-direction command signals for operating as a torque, velocity or position control drive.

Compax3 products are easily configurable via RS232/485 using Parker's C3 ServoManager[™] software running on a PC or by utilizing the optional BDM keypad interface module. Using the C3 ServoManager[™] software could not be easier. All setup is accomplished via intuitive drive configuration wizards and basic application information. Commissioning is even faster with the addition of software input simulation and autotuning.



Compax3 T10 Features

- 120 480 VAC power input range
- Continuous current output from 2.5 A (rms) to 155 A (rms)
- Resolver, encoder or high-resolution SinCos[®] Hiperface[™] and Endat 2.1 feedback
- ±10V analog command signals
- 5V/24V step-and-direction command signals
- Torque, velocity or position control modes
- Encoder tracking capability
- CE (EMC & LVD), UL and cUL

Compax3 T10 Accessories

See pages 16-17 for compatible Compax3 accessories.



Parker's ACR9000 multi-axis controller coordinated with four Compax3 I10 T10 drives using ± 10 VDC command voltage

Compax3 T11 Servo Positioning Drive

The Compax3 T11 technology level integrates simple position control capabilities into the standard Compax3 drive. The I11 T11 is a basic positioning drive capable of retaining up to 31 motion profiles in memory. Individual motion profiles are assigned a binary input mask and are triggered when the appropriate input pattern is set or via internal control bit manipulation from the optional communication interfaces. Acceleration, deceleration, target speed, and target position are all user-configurable for each profile by entering values into a software table.

For more diverse applications, the Compax3 I12 T11 offers all the capabilities of the I11 T11, but also includes functionality such as electronic gearing and registration-based moves – all selectable via onboard I/O or serial interface (RS232/RS485).

Compax3 products are easily configurable via RS232/485 using Parker's C3 ServoManager[™] PC software. All setup is accomplished via intuitive drive configuration wizards and basic application information. Commissioning is even faster with the addition of software input simulation and autotuning. If desired, customers can also copy existing T11 configuration files to/from other T11 units – without the need for a PC – using the optional BDM01/01 keypad interface module.

Although the Compax3 T11 uses standard resolver feedback, it can also be equipped with quadrature encoder or high-resolution Stegmann or SinCos[°] Hiperface[™] encoders with multi-turn absolute feedback capability. The latest addition has Endat 2.1 support.



Available with ETHERNET Powerlink

- Use in conjunction with ACR9040 as motion bus
- Use with other EPL master units

Compax3 I11 T11 Features

- 120 480 VAC power input range
- Continuous current output from 2.5 A (rms) to 155 A (rms)
- Resolver, encoder, highresolution SinCos[®] or Stegmann Absolute rotary encoder feedback (singleor multi-turn) or Heidenhain Endat 2.1
- SSI encoder as a source for gearing, cam shapes and external position measurement
- Up to 31 move profiles storable in non-volatile flash memory
- Homing and jogging functionality
- Absolute or relative positioning via 8 digital inputs, 4 digital outputs
- Software travel limits
- Adjustable jerk (S-curve) limitation



- "Dynamic positioning" allows the changing of target position while a move is in progress
- Optional communication interfaces (CANopen, Profibus DP, DeviceNet, ETHERNET Powerlink, EtherCAT, TCP/IP)
- CE (EMC & LVD), UL and cUL

Compax3 I12 T11 Features All I11 T11 capabilities

PLUS:

- Electronic gearing (following)
- Registration input (800 ns position-capture speed)
- Continuous velocity, registration-based moves
- 16 digital inputs, 8 digital outputs
- Hardware end-of-travel limit support
- Programmable pattern
 outputs
- Requires M12 option

Compax3 T11 Accessories

See pages 16-17 for compatible Compax3 accessories.

Compax3 T30 IEC61131-3 Drive/Controller

The Compax3 T30 technology level is a compact industrial digital servo drive/controller with fully programmable IEC61131-3 motion controller capability. The IEC61131-3 programming environment offers the ultimate in programming flexibility and power.

Compax3 T30 users may choose to develop their application code from any of six graphical, ladder or text-based IEC programming formats. Users have the freedom to develop their application in whichever programming style they are most comfortable; or, if desired, they may use any combination of these languages within the same application project. The motion capabilities of the Compax3 T30 are easily available to the user via PLCopen standard function blocks as well as more complex motion function blocks supplied by Parker Hannifin. Optional communication interfaces allow simple and effective data exchange to higher-level systems.

The Compax3 is easily configurable via RS232/485 or TCP/IP using Parker's C3 ServoManager[®] software running on a PC or by downloading an existing configuration file from another T30 unit via the optional BDM01/01 keypad interface module. Using the C3 ServoManager software could not be easier. Commissioning is even faster with the addition of software input simulation and auto-tuning. All setup is accomplished via intuitive drive configuration wizards and basic application information.



Although the Compax3 T30 uses standard resolver feedback, it can also be equipped with quadrature encoder, high-resolution Stegmann or SinCos° Hiperface[–] encoder with single- or multiturn absolute feedback capability or Heidenhain Endat 2.1.

Compax3 T30 Features

- 120 480 VAC power input range
- Continuous current output from 2.5 A (rms) to 155 A (rms)
- Resolver, encoder, highresolution SinCos[®] or Stegmann Absolute rotary encoder feedback (singleor multi-turn) or Heidenhain Endat 2.1
- SSI encoder as a source for gearing, cam shapes and external position measurement
- Fully programmable IEC61131-3 single-axis drive/controller
- PLCopen and Parker motion function blocks
- 6 programming formats to choose from – CFC, LD, FBD, SFC, ST and IL



- Program memory more than 5000 instruction lines
- High-level motion capability and machine control capability in one package
- 8 digital inputs/4 digital outputs
- Registration input (800 ns position-capture speed)
- Optional expansion I/O additional 12 digital I/O points configurable for inputs or outputs, remote I/O with CANopen
- Optional communication interfaces (CANopen, Profibus DP, DeviceNet, ETHERNET Powerlink, EtherCAT, TCP/IP)
- CE (EMC & LVD), UL and cUL

Compax3 T30 Accessories

See pages 16-17 for compatible Compax3 accessories.

Compax3 T40 IEC61131-3 Drive/Controller with Electronic Camming

The Compax3 T40 technology level is a compact industrial digital servo drive with fully programmable IEC61131-3 motion controller and advanced electronic camming and gearing capabilities. The Compax3 T40 represents the ultimate in programming flexibility and power within the Compax3 drive family. In addition to all of the programming capabilities of the Compax3 T30, the T40 includes electronic gearing and cam control capabilities, position capture and programmable limit switch (PLS) functionality. Electronic cams are created graphically using the powerful, wizard-based Cam Designer tool built into the C3 ServoManager™ software package. The motion capabilities of the Compax3 T40 are easily available to the user via PLCopen standard function blocks as well as more complex motion function blocks supplied by Parker Hannifin. Optional communication interfaces allow simple and effective data exchange to higher-level systems. The Compax3 is easily configurable via RS232/485 or TCP/IP using Parker's C3 ServoManager[™] software running on a PC or by downloading an existing configuration file from another T40 unit via the optional BDM keypad interface module. All setup is accomplished via intuitive drive configuration wizards and basic information of the application. Commissioning is even faster with the addition of software input simulation and auto-tuning.



Compax3 T40 Features

- 120 480 VAC power input range
- Continuous current output from 2.5 A (rms) to 155 A (rms)
- Resolver, encoder, highresolution SinCos® or Stegmann Absolute rotary encoder feedback (singleor multi-turn) or Heidenhain Endat 2.1
- SSI encoder as a source for gearing, cam shapes and external position measurement
- Fully programmable IEC61131-3 single-axis drive/controller
- Virtual master
- 6 programming formats to choose from – CFC, LD, FBD, SFC, ST and IL
- Electronic camming, electronic gearing functionality

- Wide selection of master sources supported
- Registration input (800 ns capture speed)
- Programmable limit switches (PLS)
- Optional expansion I/O

 12 digital I/O points configurable as inputs or outputs, remote I/O with CANopen
- Optional communication interfaces (CANopen, Profibus DP, DeviceNet, ETHERNET Powerlink, EtherCAT, TCP/IP)
- CE (EMC & LVD), UL and cUL

Compax3 T40 Accessories

See pages 16-17 for compatible Compax3 accessories.

Compax3 Specifications

Common Specifications

Common Specifications		
Torque Loop		62.5 micro seconds
Performance Velocity Loo	p	125 micro seconds
Position Loc	р	125 micro seconds
Command Velocity & To	rque Mode	14 bit, ±10 VDC analog
Inputs (T10 only) Position Mo	le	Step & Direction; 5V or 24 V level (300 kHz input frequency); differential signal
Туре		Sinking type, 24 V nom. @ 10 mA, high = 9-32 V, low <8 V
Onboard Functions: Ixx T10 (4 d Ixx T11 (8 d Inputs Ixx T30 ⁽¹⁾ Ixx T40 ⁽¹⁾		Drive stage enable, control input enable, reset, motor brake open/close Motion interrupt, Start, Drive Stage enable + 5 motion profile select inputs (or 4 inputs with a home input) User definable via IEC61131-3 programming environment User definable via IEC61131-3 programming environment
Analog Inputs (T11, T30, T40)		Two (dedicated); 14 bit
Туре		Sourcing type, rated for 24 V @ 100 mA, short-circuit protected
Functions:Ixx T10 (4 d)OnboardIxx T11 (4 d)DigitalIxx T30 (2)OutputsIxx T40 (2)		No fault, drive enabled, in position window, at zero point No fault, position reached, power stage active, at zero point User definable via IEC61131-3 programming environment User definable via IEC61131-3 programming environment
Encoder		Programmable up to 16,384 ppr (pre-quadrature)
Relay		Normally closed, dry contact (switching current: 10-300 mA, switching voltage [AC/DC]: 100 mV-60 V)
Analog Outputs (T11, T30, T4))	Two (dedicated); 8 bit; software configurable as monitor outputs
Туре		RS232 (3-wire) on RS485 (2- or 4-wire); 8-bit word length, 1 stop bit, no parity
Baud Rate		Fixed at 115.8 Kbaud for RS232; adjustable for RS485
Multi-drop (I	RS485)	Up to 255 nodes
Profibus ⁽³⁾ Communi-		DPV0 supported; selectable Baud rate, 12 Mbd maximum transmission speed
cations CANopen ⁽³⁾		DCiA, DS102 supported; selectable Baud rate, 1 Mbd maximum transmission speed
DeviceNet ⁽³⁾		Polled, C05/cyclic I/O and bit strobe; 500 kBit/second max speed
Ethernet ⁽³⁾		100 Mbit TCP/IP
ETHERNET	Powerlink ⁽³⁾	100 Mbits , < 1us jitter, 1 ms cycle timeation
ETHERCAT)	100 Mbits , < 1us jitter, 1 ms cycle timeation
Temperature		Still air: 33-113°F (0-45°C); moving air: 33-122°F (0-50°C)
Environmental Humidity		0-75%, non-condensing
IP Class		IP 20
Short Circuit		Phase-to-phase, phase-to-ground
Brownout		Below 70 VDC
Protection Over Voltage		Will shut down when power dissipation capacity is exceeded
Over Tempe		Motor 330°F (170°C), Drive 221°F (105°C)
Protection Over Temper I ² t	ature	
Over Tempe	ature	Motor 330°F (170°C), Drive 221°F (105°C)

⁽¹⁾ 8 programmable, 12 additional I/O points available as an option
 ⁽²⁾ 4 programmable, 12 additional I/O points available as an option
 ⁽³⁾ Applicable only to models supporting this option

Compax3	SXXX V2 Specifications	S025 V2	S063 V2	S100 V2	S150 V2	
	Voltage	80 – 253 VAC	80 – 253 VAC	80 – 253 VAC	80 – 253 VAC	
Drive	Phase	1Ø	1Ø	3Ø	3Ø	
Input Power	Frequency	50/60 Hz	50/60 Hz	50/60 Hz	50/60 Hz	
	24 VDC Logic Power (Req'd)	24 VDC ±15%	24 VDC ±15%	24 VDC ±15%	24 VDC ±15%	
	PWM (selectable)	16/32 kHz	16/32 kHz	16/32 kHz	8/16/32 kHz	
Drive Output	Continuous Current (RMS)	2.5 Amps	6.3 Amps	10 Amps	15 Amps	
Power	Peak Current (RMS)	5 Amps	12.6 Amps	20 Amps	30 Amps	
	Commutation	Sinusoidal	Sinusoidal	Sinusoidal	Sinusoidal	
Internal Reg Capacities/	generation Storable Energy	560 µF / 15Ws	1120 µF / 30Ws	780 µF / 21Ws	1,170 µF / 31Ws	

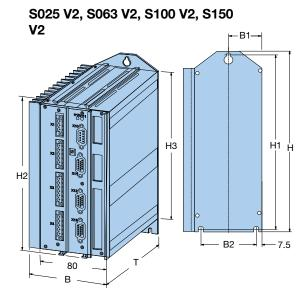
Compax3 S	XXX V4 Specifications	S038 V4	S075 V4	S150 V4	S300 V4
	Voltage	80 – 525 VAC	80 – 525 VAC	80 – 525 VAC	80 – 525 VAC
Drive	Phase	3Ø	3Ø	3Ø	3Ø
Input Power	Frequency	50/60 Hz	50/60 Hz	50/60 Hz	50/60 Hz
	24 VDC Logic Power (Req'd)	24 VDC ±15%	24 VDC ±15%	24 VDC ±15%	24 VDC ±15%
	PWM (selectable)	16/32 kHz	16/32 kHz	8/16/32 kHz	8/16/32 kHz
Drive	Continuous Current (RMS)	3.8 Amps	7.5 Amps	15 Amps	30 Amps
Output Power	Peak Current (RMS)	7.5 Amps	15 Amps	30 Amps	60 Amps
	Commutation	Sinusoidal	Sinusoidal	Sinusoidal	Sinusoidal
Internal Regeneration Capacities/Storable Energy		235 µF / 37Ws	470 µF / 75Ws	690 µF / 110Ws	1,100 µF / 176Ws

Compax3 H	Specifications	H050 V4	H090 V4	H125 V4	H155 V4
	Voltage	350 – 528 VAC	350 – 528 VAC	350 – 528 VAC	350 - 528 VAC
Drive	Phase	3Ø	3Ø	3Ø	3Ø
Input	Frequency	50/60 Hz	50/60 Hz	50/60 Hz	50/60 Hz
Power	24 VDC Logic Power (Req')	24 VDC ±15%	24 VDC ±15%	24 VDC ±15%	24 VDC ±15%
	PWM	8 kHz	8 kHz	8 kHz	8 kHz
Drive	Cont. Current (RMS)	50 Amps @ 400 VAC	90 Amps @ 400 VAC	125 Amps @ 400 VAC	155 Amps @ 400 VAC
Output Power	Peak Current (RMS)	75 Amps for 5 sec	135 Amps for 5 sec	187.5 Amps for 5 sec	232.5 Amps for 5 sec
	Commutation	Sinusoidal	Sinusoidal	Sinusoidal	Sinusoidal
Internal Regeneration Capacities/Storable Energy		2600 µF / 602Ws	3150 µF / 729Ws	5000 μF / 1158Ws	5000 µF / 1158Ws

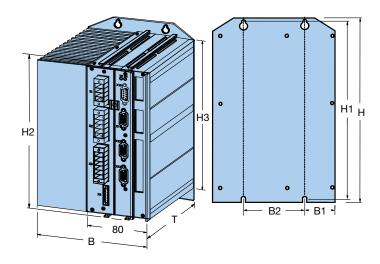
		Power Sup	ply Units		Axis U	Inits	
Compax3 M	Specifications	MP10 D6	MP20 D6	M050 D6	M100 D6	M150 D6	M300 D6
	Voltage	240 – 480 VAC	240 – 480 VAC	680 VAC	680 VAC	680 VAC	680 VAC
Drive	Phase	3Ø	3Ø	DC Bus	DC Bus	DC Bus	DC Bus
Input Power	Frequency	50/60 Hz	50/60 Hz	—	—	—	—
	24 VDC Logic Power (Req'd)	24 VDC	24 VDC	Bussed 24 VDC	Bussed 24 VDC	Bussed 24 VDC	Bussed 24 VDC
Drive	PWM	—	—	8/16/32 kHz	8/16/32 kHz	8/16/32 kHz	8/16/32 kHz
Output	Continuous Current*	15 Amps	30 Amps	4 Amps	8 Amps	12.5 Amps	24 Amps
	Peak Current*	30 Amps	60 Amps	8 Amps	16 Amps	25 Amps	48 Amps
*(RMS) @ 480 VAC	Commutation	—	—	Sinusoidal	Sinusoidal	Sinusoidal	Sinusoidal
Internal Rege Capacities/St	neration orable Energy	-	-	110 µF / 10Ws @ 480 Volts	220 µF / 21Ws @ 480 Volts	220 µF / 21Ws @ 480 Volts	440 uF/ 42Ws @ 480 Volts

Compax 3 Dimensions & Weight

Compax3 S (mm)

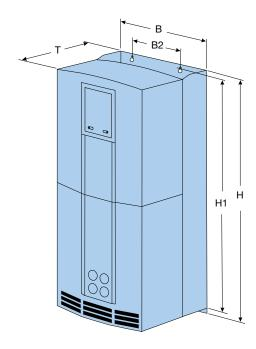


S038 V4, S075 V4, S150 V4, S300 V4



Compax3 H (mm)

H050 V4, H090 V4, H125 V4, H155 V4

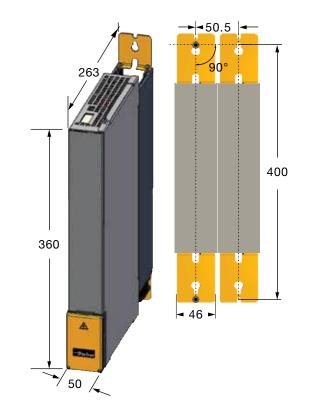


Commow?	Dimensions [mm]							Weight	
Compax3	н	В	т	H2	H3	B1	B2	H1	[kg]
S025V2	222	84	172	203	191	40	65	210	2.0
S063V2	222	100	172	203	191	40	65	210	2.5
S100V2	279	115	172	259	248	40	65	267	4.3
S150V2	279	158	172	259	248	39	80	267	6.8
S015V4	279	84	172	259	248	40	65	267	3.1
S038V4	279	100	172	259	248	40	65	267	3.5
S075V4	279	115	172	259	248	40	65	267	4.3
S150V4	279	158	172	259	248	39	80	267	6.8
S300V4	412	175	172	391	380	47.5	80	400	10.9
H050V4	453	252	245	-	-	-	150	440	17.4
H090V4	669	257	312	-	-	-	150	630	32.5
H125V4	720	257	355	-	-	-	150	700	41.0
H155V4	720	257	355	-	-	-	150	700	41.0

Compax3 M (mm)

M050 D6, M100 D6, M150 D6 & MP10 D6 Power Supply

Compax3	Weight [kg]
M050 D6	3.5
M100 D6	3.6
M150 D6	3.6
MP10 D6	3.95

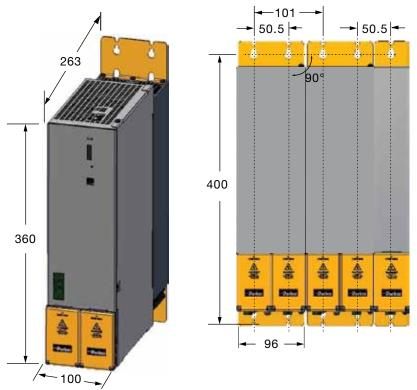


M300 D6

&

MP20 D6 Power Supply

Compax3	Weight [kg]
M300 D6	5.25
MP20 D6	6.3



Compax3 Accessories

	Part Number	Product Description
Power Supply	C3MP10D6USBM00NA	10kW power supply for Compax3M axis units; 240/480 3-phase
(required for C3M only	C3MP20D6USBM00NA ⁽¹⁾	20kW power supply for Compax3M axis units; 240/480 3-phase
	VM15-PM	15-pin breakout module and 2' cable to Compax3 feedback or analog encoder
	VM15-PF	15-pin breakout module and 2' cable to Compax3 digital I/O
	VM15-PM-05	15-pin breakout module and 5' cable to Compax3 feedback or analog encoder
Breakout Modules	VM15-PF-05	15-pin breakout module and 5' cable to Compax3 digital I/O 15-pin breakout module and 5' cable to Compax3 digital I/O
	VM15-PM-10	15-pin breakout module and 10' cable to Compax3 feedback or analog encoder
	VM15-PF-10	15-pin breakout module and 10' cable to Compax3 digital I/O
	ZBH02/01	Replacement connector kit for Compax3 S025 V2, S063 V2 products
	ZBH02/02	Replacement connector kit for Compax3 S038 V4, S075 V4, S150 V4 products
Connector Kits	ZBH02/03	Replacement connector kit for Compax3 S300 V4 products
Connector Kits	ZBH04/01	Replacement connector kit for Compax3 M050D6, M100D6, M150D6
	ZBH04/02	Replacement connector kit for Compax3 M300D6
	ZBH04/03	Replacement connector kit for Compax3 MP10D6 and MP20D6 (power supply)
	SSK1/02	8' cable, RS232 serial communication cable (PC to Compax3)
Communication Cable	SSK32/20	Communications dongle for C3Hxxx; one unit ships with drive - replacement only
	VBK17/01	X10 to X10 jumper - replacement only for C3H
	BRM08/01	Braking resistor for Compax3 S025, S038 units (60 W continuous, 250 W peak)
	BRM05/01	Braking resistor for Compax3 S063, S075 units (180 W continuous, 2300 W peak)
	BRM05/02	Braking resistor for Compax3 S150 unit (570 W continuous, 6900 W peak)
	BRM04/01	Braking resistor for Compax3 S300 units (570 W continuous, 6900 W peak)
	BRM04/02	Braking resistor for Compax3 S300 units (740 W continuous, 8900 W peak)
Braking Resistors	BRM04/03	Braking resistor for Compax3 S300, MP20D6 units (1500 W continuous, 18000 W peak)
g	BRM09/01	Braking resistor for Compax3 S100 units (570 W continuous, 6900 W peak)
	BRM10/01	Braking resistor for Compax3 S150V4 unit (570 W continuous, 6900 W peak)
	BRM11/01	Braking resistor for Compax3 H0xx units (3500 W continuous, 19.3 kW peak)
	BRM12/01	Braking resistor for Compax3 H1xx units (4500 W continuous, 24.8 kW peak)
	BRM13/01	Braking resistor for Compax3 MP10D6 (500 W cont)
	BRM14/01	Braking resistor for Compax3 MP20D6 (500 W cont, two 15ohm in series)
	MDR01/04	Compax3 motor output filter (rated up to 6.3 A continuous current motors)
	MDR01/01	Compax3 motor output filter (rated up to 16 A continuous current motors)
	MDR01/02	Compax3 motor output filter (rated up to 30 A continuous current motors)
	NFI01/01	Mains Filter ⁽¹⁾ for Compax3 S025, S063 units
	NFI01/02	Mains Filter ⁽¹⁾ for Compax3 S038, S075, S150 units
EMC Accessories	NFI01/03	Mains Filter ⁽¹⁾ for Compax3 S300 units
	NFI02/01	Mains Filter ⁽¹⁾ for Compax3, 50A
	NFI02/02	Mains Filter ⁽¹⁾ for Compax3, 90A
	NFI02/03	Mains Filter ⁽¹⁾ for Compax3, 125A & 155A
	NFI03/01	Mains Filter ⁽¹⁾ for Compax3, 25A for C3MP10D6 power supply
	NFI03/02	Mains Filter ⁽¹⁾ for Compax3, 25A for C3MP20D6 power supply
	71-017635-01	5' Ethernet crossover cable
Communication	71-028656-xx ⁽²⁾	Shielded ETHERNET Powerlink cable (from ACR to Compax3/Aries)
Accessories	BUS08/01	Profibus cable connector with integral bus terminal switch (plug only)
Composed 140 T40 D	BUS10/01	CANopen cable connector with integral bus terminal switch (plug only)
Compax3 I10 T10 Drive Command Cables	9 71-021108-xx ⁽²⁾	Compax3 I10 T10 drive-to-ACR analog command cable (torque, velocity mode only)

⁽¹⁾ For Class A (EMC) compliance for commercial or residential applications where motor cable lengths exceed 33 feet (10 m). ⁽²⁾ xx denotes cable length in feet; available in 4' and 10' lengths.

BDM01/01 Compax3 Diagnostic Interface Module

The BDM01/01 is a palm-sized, transportable diagnostic module that can be used to transmit drive configuration data to/ from multiple Compax3 units, without the need for using a PC. BDM01/01 features include:

- Upload/download transfer of drive configuration files to other Compax3 units*
- Online display of drive, error status
- Online modification of drive parameters, such as error reset, jogging, motor brake open/close, tuning gains, etc.**
- Plugs into RS232 port; hotswappable
- Multi-language capable English, German, French
- Modification of up to 15 user-defined program variables when used with Compax3 T30 or T40 units

* Identical control level

** Features depend on control level

Compax3 Feedback Cables

Feedback cables are compatible with:

- BE 23, 34 (BE 23 with resolver and encoder only)
- M Series 105 205
- MaxPlus 72 190
- MaxPlusPlus (MPP)
- NeoMetric/J Series 34, 70, 92
- SMN 60 142

Description	Part Number*
Resolver	F-2B1-xx
SinCos/Stegman/Hiperface	F-2B1-xx
Encoder	F-2C1-xx

* -xx denotes cable length in feet; motor power and feedback cables available in standard lengths of 10, 25 and 50 feet (other lengths also available).

Compax3 Power Cables

Description	Compatibility	Part Number
240 VAC (<6 A _{RMS})	 BE 23 MaxPlusPlus (MPP) NeoMetric/J Series 	P-1A1-xx
240/480 VAC (<20 A _{RMS})	 BE 34 M Series MaxPlus MaxPlusPlus (MPP) NeoMetric/J Series SMN Series 	P-3B1-xx
240/480 VAC (20A < I < 30 A _{RMS})	M SeriesMaxPlusPlus (MPP)	P-4B1-xx
240/480 VAC (20A < I < 30 A _{RMS})	 M Series MaxPlus MaxPlusPlus (MPP) 	P-4B2-xx
240/480 VAC (30 A < I < 50 A _{RMS})	 M Series MaxPlus MaxPlusPlus (MPP) 	P-6B2-xx
>50 A _{RMS}		Contact Factory

-xx denotes cable length in feet; motor power and feedback cables available in standard lengths of 10, 25 and 50 feet (other lengths also available).

Compax3 Ordering Information

Fill in an order code from each of the numbered fields to create a complete model order code.

Order Example:

			0	2		3	(4)	
			S025 V2	F10	11	0T10	M00	
0	S063 V2 S100 V2 S150 V2 S038 V4 S075 V4 S150 V4 S300 V4 H050 V4 H090 V4 H125 V4 H155 V4 M050 D6* M010 D6 M150 D6*	2.5 A (rms) / 120 - 240 VAC, 1Ø 6.3 A (rms) / 120 - 240 VAC, 1Ø 10 A (rms) / 120 - 240 VAC, 3Ø 15 A (rms) / 120 - 240 VAC, 3Ø 3.8 A (rms) / 208 - 480 VAC, 3Ø 7.5 A (rms) / 208 - 480 VAC, 3Ø 15 A (rms) / 208 - 480 VAC, 3Ø 30 A (rms) / 208 - 480 VAC, 3Ø 50 A (rms) / 400 - 480 VAC, 3Ø 90 A (rms) / 400 - 480 VAC, 3Ø 125 A (rms) / 400 - 480 VAC, 3Ø 155 A (rms) / 400 - 480 VAC, 3Ø 4 A (rms) / 208 - 480 VAC 3f *8 A (rms) / 208 - 480 VAC 3f 12.5 A (rms) / 208 - 480 VAC 3f 24 A (rms) / 208 - 480 VAC 3f			3	Control (110 T10 111 T11 111 T30 111 T40 112 T11 120 T11 120 T30 120 T40 121 T11 121 T30 121 T40 122 T11 122 T30 122 T40 130 T11	Options** Drive only Basic positioning via digital inpu- M00) IEC with digital I/O IEC Cam control w/ digital I/O Advanced positioning via inputs RS232/485 (requires M12) Positioning via Profibus DP IEC with Profibus DP IEC cam control w/ Profibus DF Positioning via CANopen IEC with CANopen IEC cam control w/ CANopen IEC Cam control w/ CANopen Positioning via DeviceNet IEC with DeviceNet IEC cam control w/ DeviceNet Positioning/Interpolation via EPI TCP/IP)***	s and
2	Feedbacl F10	k Standard resolver feedback sup Resolver position resolution: 19 repeatability: ± 0.005°			130 T30 130 T40	IEC with EPL (includes TCP/IP)' IEC Cam control w/EPL (include TCP/IP)***		
	F11	SinCos® position resolution: 21 SinCos® (Hiperface™) high-reso encoder support; absolute accur ± 0.002°; Stegmann		lution		I31 T11 I31 T30 I31 T40	Positioning via EtherCAT IEC with EtherCAT IEC Cam control with EtherCAT	
	F12	Quadrature rotary cosine linear, dist feedback support dependent upon used; Endat 2.1 c	/linear encoder, ance-coded enc t Resolution, acc specification of	coder curacy: encoder	4	Addition M00 M12	nal Options No options Additional onboard I/O only (ava I12 T11, IxxT30 and IxxT40 unit	

* Requires power supply, see page 16 to order by part numbers.

** Communication Control Options:

ETHERNET Powerlink: Use I30 T11 with ACR9030/9040 EtherCAT requires an external EtherCAT master provided by user 131

*** The I30 option includes both EPL communication for fieldbus and TCP/IP for configuration via C3 ServoManager.

¹²⁰ Profibus - DPV0 (slave) Transmission speed: up to 12Mbd Available on T11, T30, T40 units

¹²¹ CANopen - DS402 (slave) Transmission speed: selectable (up to 1Mbd) Available on T11, T30, T40 units

¹²² DeviceNet slave available on T11, T30 and T40 units Transmission speed: 125, 250, 500 kBits/second

¹³⁰

Other Related Parker Products

HMI Solutions

Parker offers HMI products with drivers specifically for the Compax3 product range. The InteractX and Interact Xpress HMI software and hardware pairs perfectly with the C3 to replace simple push buttons or to provide sophisticated networking, multimedia and data logging.



Rotary and Linear Motors

Parker offers a complete line of motor products meeting a broad range of application needs. Parker rotary stepper and servo motors offer unparalleled performance, torque ranging from 1.2 to 4000 in-lbs and complete customizing capabilities. For higher torque requirements, Parker's Stealth gearheads are the perfect solution. Parker linear motors offer industry-leading solutions for both ironcore and ironless technologies.



PIO

The modular Parker I/O System (PIO) is a convenient and flexible product for connecting digital and analog inputs / outputs – modular extensions. The PIO communicates with the controller via CANopen. A wide variety of digital and analog modules are available.



Positioning Tables

Parker offers the widest range of precision mechanical actuators in the industry available in an unrivaled array of sizes, features and options. Single- and multiaxis systems including complete gantry systems offer the most performance and value.

EM Sales Offices

Australia

Parker Hannifin (Australia) Pty Ltd. 9 Carrington Road

Castle Hill NSW 2154 Australia Tel: +61 (0) 2 9634-7777 Fax: +61 (0) 2 9634 3749

Brazil

Parker Hannifin Ind. Com Ltda. Av. Lucas Nogueira Garcez 2181 Esperança 12325-900 Jacareí, SP

Tel: 12 3954 5100 Fax: 12 3954 5262 Email: automation.brazil@parker.com

Canada

Parker Hannifin (Canada) Inc.

160 Chisholm Dr Milton, Ontario L9T 3G9 Tel: 905-693-3000 Fax: 905-876-1958 Email: miltoncustservice@parker.com

China

Parker Hannifin Motion & Control

(Shanghai) Co., Ltd 280 Yunqiao Rd. Jin Qiao Export Processing Zone Shanghai 201206, China Tel: (86-21) 50312525 Fax: (86-21) 64459717

France

Parker SSD Parvex

8 avenue du Lac B.P. 249 F-21007 Dijon Cedex Tel: +33 (0) 3 80 42 41 40 Fax: +33 (0) 3 80 42 41 23

Germany

Electromechanical Europe Parker Hannifin GmbH & Co KG

Robert-Bosch-Strasse 22 D-77656 Offenburg Germany Tel: +49 (0) 781 509 0 Fax: +49 (0) 781 509 98176

India

Parker Hannifin India Pvt. Ltd Automation Group-SSD Drives Div.

133 & 151 Developed Plots Estate Perungudi, Chennai 600 096 Tel: 044-4391-0799 Fax: 044-4391-0700

Italy

Parker Hannifin SpA

Via Gounod 1 20092 Cinsello Balsamo Milano, Italy Tel: +39 02 361081 Fax: +39 02 36108400

Korea

Parker Hannifin Korea 9th Floor KAMCO Yangjae Tower 949-3 Dogok 1-dong Gangnam-gu Seoul 135-860, Korea Tel: 82-2-559-0454 Fax: 82-2-556-8187

Mexico

Parker Hannifin de Mexico

Eje uno Norte No.100 Parque Industrial Toluca 2000 Toluca, CP 50100 México Tel: 52-722-275-4200 Fax: 52-722-279-0316

Singapore

Parker Hannifin Singapore Pte Ltd

11, Fourth Chin Bee Road Singapore 619702 Tel: (65) 6887 6300 Fax: (65) 6265 5125/6261 4929

Taiwan

Parker Hannifin Taiwan Co., Ltd

No. 40, Wuchiuan 3rd Road Wuku Industrial Park Taipei County, Taiwan 248 ROC Tel: 886 2 2298 8987 Fax: 886 2 2298 8982

Thailand

Parker Hannifin (Thailand) Co., Ltd.

1023, 3rd Floor, TPS Building, Pattanakarn Road, Suanluang, Bangkok 10250 Thailand Tel: (66) 02717 8140 Fax: (66) 02717 8148

UK

Parker Hannifin Ltd. Tachbrook Park Drive Tachbrook Park Warwick CV34 6TU Tel: +44 (0) 1926 317970 Fax: +44 (0) 1926 317980

USA

Parker Hannifin Electromechanical Automation Division Main Office/ Compumotor/CTC

5500 Business Park Drive Rohnert Park, CA 94928 USA Tel: 707-584-7558 800-358-9070 Fax: 707-584-8015 Email: emn_support@parker.com

Parker Hannifin Electromechanical Automation Division/Daedal

1140 Sandy Hill Road Irwin, PA 15642 Tel: 724-861-8200 800-245-6903 Fax: 724-861-3330 Email: ddlcat@parker.com

© 2010 Parker Hannifin Corporation



Parker Han**nifi**n Corporation **Electromechanical Automation Div.** 5500 Business Park Drive Rohnert Park, CA 94928 USA www.parkermotion.com Tel: 800-358-9070 / 707-584-7558 Fax: 707-584-8015 Email: emn_support@parker.com Issue Date: 9.1.10